SATIA INDUSTRIES LIMITED

INVESTOR PRESENTATION February 2020



Executive Summary

Company Overview



• Incorporated in 1980, Satia Industries Limited (SIL), is one of the biggest and completely integrated Wood and Agro based paper manufacturers.


• SIL's products are extensively used in the printing of books, directories, envelopes, diaries, calendars, computer stationery, copy manufacture annual reports, etc.

Manufacturing and Distribution Network:



- Manufacturing plant based out of Muktsar with capacity to manufacture 1,05,000 MT per annum.
- Completely integrated manufacturing operations with 3 paper machines, 100% inhouse power generation and effluent treatment.
- Strong Distribution Network: 70 dealers and 3 branch offices.

Key Clientele



FY19 Financial Snapshot

Operational Revenue INR 7,384 Mn			TDA 541 Mn	EBITDA Margin 22.22%		
PAT INR 878 Mn		⁻ Margin 1.89%	ROE 29%		ROCE 26%	

• SIL has long standing relationship with State Text book Corporations and around 40% of revenue comes from these organisations.

• The remaining revenue attributes to the Public and Private Sector Companies.

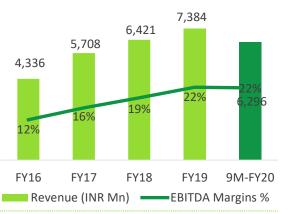


About The Company

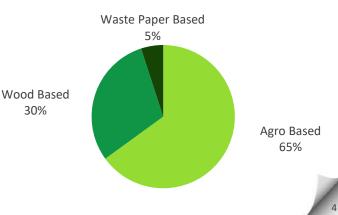


- Incorporated in 1980 by Dr. Ajay Satia, Satia Industries Limited (SIL) started its commercial production of printing and writing paper at Muktsar, Punjab in 1984.
- SIL is one of the biggest Wood and Agro based paper plants in India manufacturing paper using wood chips, veneer waste, wheat straw, sarkanda, etc.
- The Company has a fully integrated manufacturing facility, which includes paper machines, pulping machinery, chemical recovery plant and power generation plant.
- Fully integrated production facility gives superior advantage in terms of cost efficiency and environmental compliance, ultimately leading to superior margin profile compared to peers.
- With a view to improve the quality of pulp and also to save on cooking chemicals, a Continuous Digester has been installed by the Company.
- The product profile includes Super Snow White, Snow White, Photocopier paper, Map litho, Colored paper, Ledger paper, Cartridge paper, Duplicating, bond paper with and without watermarks and Chromo (Art) paper from GSM range 42 to 200 GSM.
- Satia Industries Limited market its product through dealer network located all over India and through Branches at Jaipur, Delhi & Chandigarh.

Operational Revenue (INR Mn) & EBITDA Margin (%)



Raw Materials Used of Total Volumes



Key Management Personnel





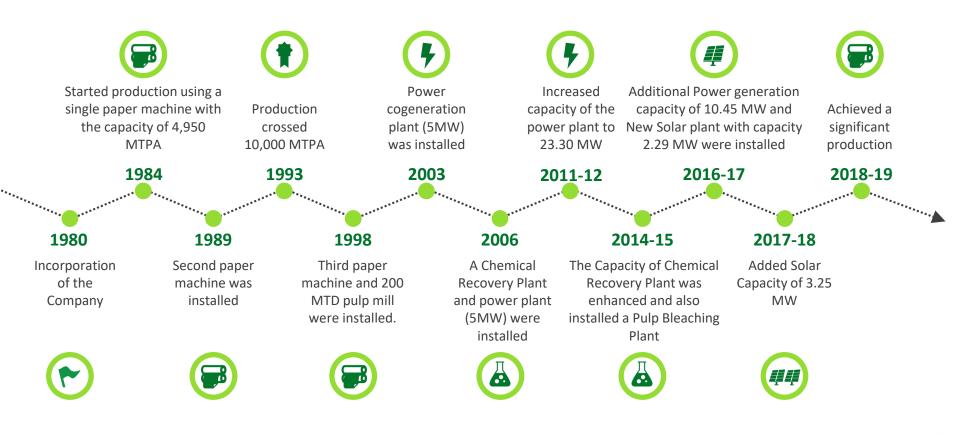
Dr. Ajay Satia Chairman & M.D

- Dr. Satia set up the integrated paper mill in 1984.
- His vision to adopt technological changes and economies of scale along with timely capital infusion has brought the unit among the best in the industry in terms of pulping strength, power self-sufficiency, effluent treatment and meeting the environmental norms.
- Dr. Satia has a passion for work and possesses unparalleled enterprising spirit for expansion and modernisation.
- His greatest strength lies in building and retaining a strong and trusted team which has turned his dreams into reality.

R.K. Bhandari (MBA) - Joint Managing Director
Looks after marketing and other administrative responsibilities since the last 32 years
Chirag Satia - Executive Director
Chirag has been driving force behind new inititatives since he joined in 2015 and looks after Finance, Accounts and Commercial Operations. His enterprising spirit and forward looking vision has added new energy to the workforce.
A.C. Ahuja – Director
Ex. Executive Director IFCI, Delhi
Hardev Singh - Director (Technical)
Has a wide experience in installation of projects
Arun Kumar Gupta - Director (Independent)
Senior Chartered Accountant
Ashok Kumar Gupta - Director (Independent)
A CAIIB and has 35 years of experience in Banking
Dr. Priti Lal Shivhare (MSC, Ph.D. Chemistry) - Director (Independent)
A scientist in Central Pulp and Paper Research Institute, Saharanpur, (U.P)
Inder Dev Singh – Director (Independent)
A retired personnel of PNB and has studied B.Com. and LLB and is a CAIIB
Dinesh Sharma – Director (Independent) Masters in Chemical Engineering
S. K. Arora – Director (Independent) Senior Chartered Accountant
Ashok Khurana (C.A.) - VP-Finance
R. K. Dhuria – Company Secretary
L.L.B.

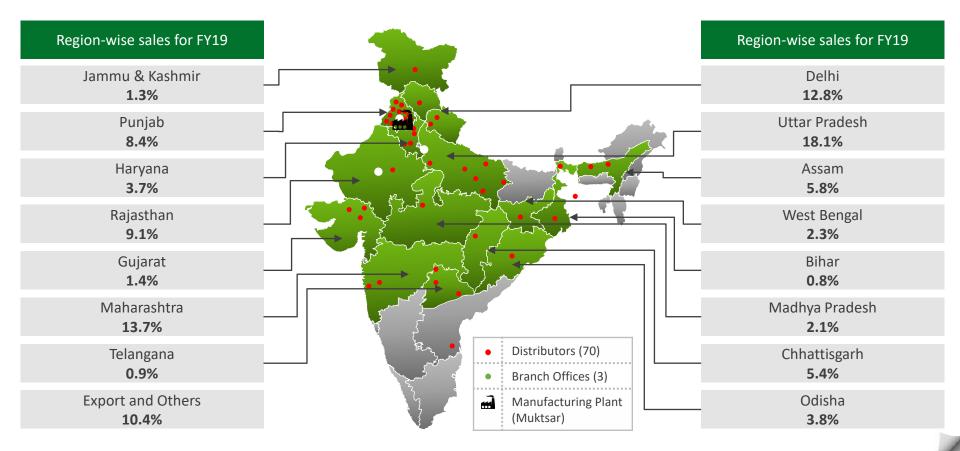
Key Milestones





Geographical Presence





7

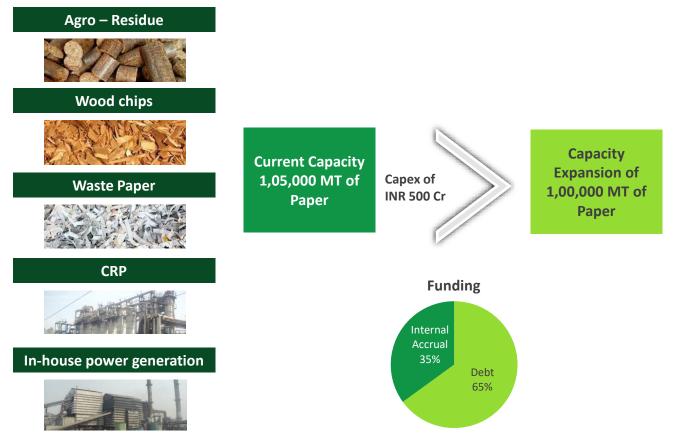
Manufacturing Facilities





Capex Plan





Updates:

- Additional land has been purchased.
- New European Paper Manufacturing Machine has been ordered.
- Foundation work going on in full swing for the new Block.
- Final Environmental Clearance already received from the Ministry of Environment & Forests, Delhi.
- Financial closure has already being achieved for the first phase.

Plant to be commissioned by the end of Q4-FY21

Paper Cutlery Segment





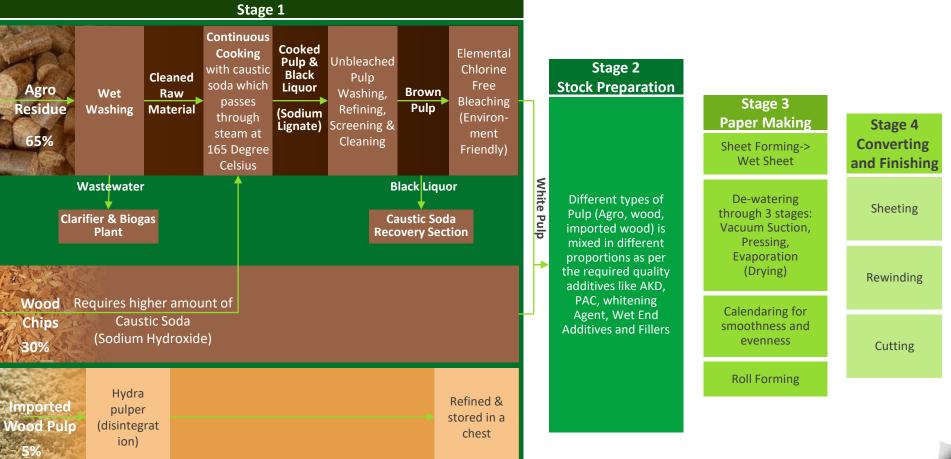
- Prime Minister Sh. Narendra Modi gave an ambitious call to eliminate all single-use plastic products in the country by 2022 and SIL plans to make most of this opportunity in the national movement to replace plastic and styro foam from food delivery packaging with sustainable packaged products
- The company has already entered into Virgin fibre based Cup stock segment and plans to venture into the paper cutlery segment with an initial capital outlay of INR 15-18 Cr
- Target for commencement of production is in FY 21



Online food delivery is fuelling substantial acceleration in food packaging demand. We expect this segment to gain traction by FY21.

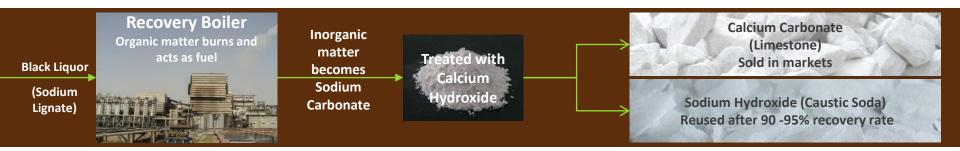
Paper Making Process





Effluent Treatment







Wheat straw wet washing waste water is used to produce Biogas



Waste water from paper machine is clarified and reused in washing of pulp in bleaching stages



Maximum circulation of bleaching plant filtrate



Final effluents are first treated at the Effluent Treatment Plant & then passed to the Eucalyptus Plantations

Top Clients



	তমসো মা জ্যোতির্গময়	
Bal Bharti	Assam State Text Book Production & Publication Corporation Ltd.	Odisha State Bureau of Textbook
BUD SCIER REPORT	TIORENT PAR	BurdaDruck Burda Druck India Private Limited
Chhattisgarh Pathya Pustak Nigam	Rajasthan Rajya Pathyapustak Mandal	Burda Druck India Private Limited
	REAL PRADE	Reserved and the second
West Bengal Text Book Corporation Ltd	Himachal Pradesh Board of School Education	Indian Railways

Myths Vs Realities of the Paper Industry

	-	-	-
1			_
	-		
	-		-
-	-	-	

Myth	Reality
Denuding forests	Paper industry in India is also agro and rural based. Industry led agro/farm forestry in collaboration with farmers have brought over 125,000 hectares under pulp wood plantations.
Disturbs ecological balance	It is wood positive. The industry grows more trees through its agro-forestry initiative than it harvests. Moreover, pulp and paper industry consumes only 3% of the national requirement of wood while major consumption is as fuel wood (89.5%) and timber (7.5%).
The sun has set on India's paper industry	Overall paper consumption is projected to increase to 24 million ton in 2024-25 from 15 million ton currently. Every one kg increment per capita consumption results in additional demand of more than 1 MTPA.
Technologically outdated	An investment of more than USD 5 Bn. has been made by the industry during the last five years in capacity enhancement, technology upgradation and various acquisitions.
Unsustainable industry	Paper is biodegradable, recyclable and sustainable.
Puts undue strain on water and energy resources	Earlier, paper mills used to consume 200 cubic meters of water to produce a ton of paper. Now, the integrated mills have reduced the usage to 50 cubic meters with efforts on for 40 cubic meters.
Lobbies for access to forests repeatedly	Out of the total degraded forest land of 29 Mn hectares, the paper industry is asking for only 10%. Growing pulpwood trees on degraded land will lead to a fillip in rural employment and add to the green cover of India.

Certifications





Satia Industries Ltd. Village - Rupana, Muktsar - Malout Road, Muktsar - 152032 (Punjab), India.

has been assessed by RICL and found to comply with the requirements of

ISO 14001 : 2015 **Environmental Management System**

For the following activities: Manufacturing and Supply of Writing & Printing Paper

This Certificate is Valid from 13/06/2018 Until 12/06/2019 Date of Initial Certification: 13/06/2018 Ist Surveillance on or before: 12/05/2019 Certification Valid Until: 12/06/2020

United Accreditation Foundation

3510, Colmar, Norflok, VA 23509,

United States of America.

Telhasu

Royal Impact Certification Ltd. www.iscinternational.org. info@iscinternational.org Phone : +91 120 4113893, 9761618784 This Certificate can be verified at: www.isointernational.

Certificate No.:

18UE06AU

Accreditation Forum (IAF), the membership status can be verified at www. property of Royal Impact Certification Limited. Must be returned on request or if cell is subject to successful surveillance audits as per dates given about



Satia Industries Ltd. Village - Rupana, Muktsar - Malout Road, Muktsar - 152032 (Punjab), India.

has been assessed by RICL and found to comply with the requirements of

OHSAS 18001:2007 **Occupational Health & Safety Management System**

For the following activities: Manufacturing and Supply of Writing & Printing Paper

This Certificate is Valid from 13/06/2018 Until 12/06/2019

Date of Initial Certification: 13/06/2018 Ist Surveillance on or before: 12/05/2019 Certification Valid Until: 12/06/2020 UAF is a full member of International Accreditation Forum (IAF)



3510, Colmar, Norflok, VA 23509.

United States of America.

Roval Impact Certification Ltd. mational.org. info@isointernational.org Phone : +91 120 4113893, 9761618784 This Certificate can be verified at: www.isointernational.

Kulhabur

Certificate No

18U006AV

ional Accreditation Forum (IAF), the membership status can be verified at www. the property of Royal Impact Certification Limited. Must be returned on request or if cer e is subject to successful surveillance audits as per dates given abo

Rainforest Alliance



SATIA INDUSTRIES LIMITED VILLAGE - RUPANA, MUKTSAR - MALOUT ROAD MUKTSAR, PUNJAB - 152026

IS CERTIFIED FOR FOREST STEWARDSHIP COUNCIL* CHAIN OF CUSTODY

Certificate Scope

Certificate Type: Single Chain of Custody Standard(s): FSC-STD-40-004 V2-1; FSC-STD-40-007 V2-0 Product group(s): Writing, copying and printing paper Valid from September 14, 2015 to September 13, 2020 Certificate Registration Code: RA-COC-007279

FSC License Code: FSC-C126556 Certificate Issue Number: IN-2015-1

Additional details regarding the scope. Including a full list of products and species, are available at info fsc.org.



Jon Jicking, Director, Certification Rainforest Allance 233 Broadway, 28th Floor New York, NY 10279 USA

RAINFOREST ALLIANCE IS AN FSC# ACCREDITED CERTIFIER



Version July 2013

This certificate does not constitute evidence that a particular product supplied by the certificate holder is FSC certified and/or FSC Controlled Wood, Products offered shipped or sold by the certificate holder can only be considered covered by the scope of this cartificate when the required FSC claim is clearly stated on invoices and shipping documents. This partificate is the property of Reinforest Allence. This

certificate and all copies or reproductions of this certificate shall be returned or destroyed if requested by Reinformal Alliance.



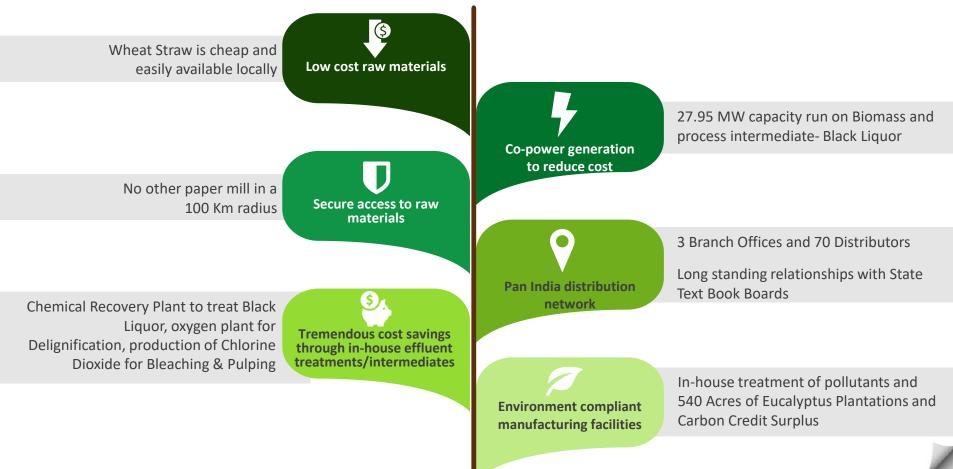






Key Strengths







Writing and Printing paper : Products





Snow White

Features:

Brightness: 85% Whiteness: 133% Opacity: 85-96%

Variants:

Copy Segment:52-64 GSM Printing Segment: 52-90 GSM

Pricing: INR 60,500 to 64,000 PMT

RM Composition: Agro Pulp: 75% Hard Wood Pulp: 25%

Super Snow White

Features:

Brightness: 89% Whiteness: 142% Opacity: 85-96%

Variants:

Copy Segment: 52-64 GSM Printing Segment: 52-90 GSM

Pricing: INR 61,500 to 65,000 PMT

RM Composition: Agro Pulp: 70% Hard Wood Pulp: 30%

Ultra White

Features: Brightness: 85% Whiteness:133 % Opacity: 85-96%

Variants:

Copy Segment: 52-64 GSM Printing Segment: 52-90 GSM

Pricing: INR 62,500-65,800 PMT

RM Composition: Agro Pulp: 75% Hard Wood Pulp: 25%



Features: Brightness: 88% Whiteness: 142 % Opacity: 85-96%

Variants: Copy Segment: 52-64 GSM Printing Segment: 52-90 GSM

Pricing: INR 62,000 to 65,500 PMT

RM Composition: Agro Pulp: 70% Hard Wood Pulp: 30%



Features:

Brightness: 90% Whiteness: 145 % Opacity: 78-96%

Variants : 58-100 GSM

Pricing: INR 63,000 to 66,500 PMT **RM Composition:** Agro Pulp: 65%

Hard Wood Pulp: 25% Imported Hard/Soft Wood Pulp: 10%

Writing and Printing paper : Products





Coloured Paper

Features: **Brightness-NA** Whiteness-NA Opacity – 78-96%

Variants: 48-180 GSM

Pricing: INR 67,000 to 71,000 PMT

RM Composition: Agro Pulp- 70% Hard Wood Pulp -30%



Cover Paper

Features: Brightness-85% Whiteness-133% Opacity - 94-96%

Variants: 100-170 GSM

Pricing: INR 62,000 PMT

RM Composition: Agro Pulp-75% Hard Wood Pulp -25%



Features: Brightness-82% Whiteness-70% Opacity - 92-95%

Variants: 80-120 GSM

Pricing: INR 62,000 PMT

RM Composition: Agro Pulp- 70% Hard Wood Pulp -30%



Features: Brightness-90% Whiteness-142% Opacity – 92%

Variants: 70-80 GSM

Pricing: INR 69.500-70.000

RM Composition: Agro Pulp- 65% Hard Wood Pulp -20% Imported Hard/Soft Wood Pulp- 15%



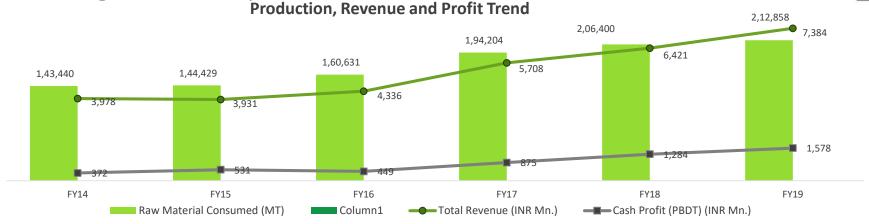
Features: Brightness- 58% Whiteness- 11% Opacity - 88-90%

Variants : 58-90 GSM

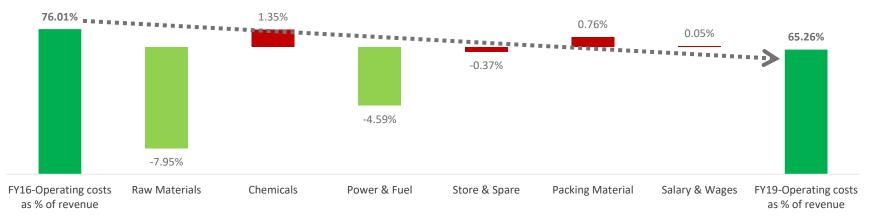
Pricing: INR 65.000 to 66.000 PMT

RM Composition: Agro Pulp-75% Hard Wood Pulp- 25%

Operating Efficiency



Operating Cost Bridge



Strategic Advantage

		-
-		
-		
-	-	-

nt to
se of vriting awal
at s in

Future Growth Strategy

03



With a strong raw material base, doubled production capacity to over 2.0 lac tons paper every year and with a flexibility to make high grade surface sized maplitho and copier paper along with our traditional stronghold in Government textbook paper market; we plan to expand our customer base and further strengthen our existing network by meeting varied needs of the customers in the face of stiff competition in the market.

SIL proposes to simultaneously enhance its agro, wood and recycling pulp making facilities to meet increased level of paper machines capacity along with flexibility in raw material usage. We plan to upgrade our Chemical recovery plant and cogeneration division to meet environmental challenges and also maintain our independence in low cost power to maintain cost competitiveness.

01

SIL plans to make best of the scenario by focusing on modernization of its existing plant and machinery; quality up gradation by increasing wood pulp in its raw material mix and making surface sized paper for high speed multi colour printing and plans to double its production capacity by setting up a new paper machine in its existing premises by the end of the year 2020. The plant will be operational by 2021/2022.

Environmental Compliance





Environment Compliance though a legal necessity; SIL considers this as its moral responsibility and has undertaken many steps to ensure that no harm is done to the environment:

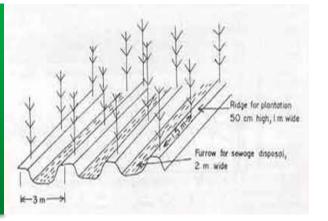
- Eucalyptus Plantation : SIL uses the natural quality of Eucalyptus Plant for natural pumping and evaporation of ground water through its leaves into the atmosphere and has developed 540 acres of Eucalyptus Plantation for waste water handling. No water is discharged into any water body.
- SIL has adequate water and air pollution control devices to meet the prescribed norms of Water and Air pollution and has got the necessary Consent to operate from the PPCB, Punjab under different Acts.
- SIL has a fish tank with the treated waste water to check fish survival in the treated effluent and establishes that it is not harmful for aquatic life.
- Solid waste is used by card board manufacturers and boiler ash goes into land filling.
- SIL is planning to tie up with cement companies to dispose lime sludge.
- Methane is used for power generation or as fuel in the boiler.

Karnal Technology



Process

- The Karnal Technology involves growing trees on ridges 1m wide and 50cm high wand disposing of the untreated sewage in furrows.
- The effluent is consumed within 12-18 hours and it is possible to dispose off 0.3 to 1.0 ML of effluent per day per hectare through this technique.



Plantation

Eucalyptus plant is widely used for Karnal Technology due to the capacity to transpire large amounts of water and ability to remain active through out the year.



Low Cost

- The expenditure of adopting this technology involves cost of making ridges, plantation and their care.
- The implementation does not involve skilled labour and relatively unfertile wastelands can be used for this purpose.

Zero Effective Discharge

- This technique utilizes the entire biomass as living filter for supplying nutrients to soil and plant.
- Further, as forest plants are to be used for fuel wood, timber or pulp, there is no chance of pathogens, heavy metals and organic compounds to enter into the human food chain system.

Revenue Generation

This system generates gross returns from the sale of fuel wood and the sludge accumulating in the furrows along with the decaying forest litter.

Corporate Social Responsibility

SIL believes that the corporate sector are economic organs of the society and therefore endeavors to make a positive difference to the society by trying to build a better tomorrow.

- Total amount spent in FY19: INR 11.2 Mn
- Total amount spent during FY18: INR 4.9 Mn
- The management has approved INR 25 Mn for CSR program in surrounding villages. The activities mentioned therein shall be carried out within a time frame of 5 years (2017-18 to 2021-22)

The sectors identified under the scope of CSR activities are as follows:

Community Health Improvement: Periodical medical checkups, blood donation camps to be organized near the project site, eye check-up camps, health awareness camps for mother and child and health and hygiene practices

Community Education Facilities: Augmentation of furniture, blackboard, etc. in village schools, award scholarships to meritorious students, distribution of educational books, stationary, uniforms, aids, etc.

Community Welfare activities: Development of worship places as well as beautification, distribution of seeds & saplings, promotion & support to various Govt. schemes

Community Water Conservation: Rain water harvesting, ground water recharge pits and water conservation awareness programs

Community Capacity Building: Development of vocational training for technical skills, self employment trainings for women, such as, stitching, embroidery, tailoring, and handicrafts, etc.

Infrastructural Development: Village pond retrieval and R.O installation

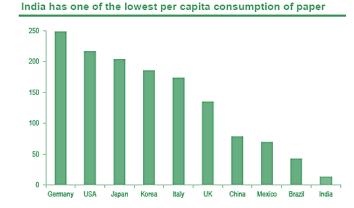
A forestation Programs: Plantation of trees in village road sides



Paper Industry Overview

- Globallv. India is the fastest growing paper market 5-year (FY11 FY16) with a CAGR of . consumption is 8% in comparison to 1% globally.
- Paper demands grow in tandem (gain momentum) with the GDP growth rate in a country. Over the last 10-yr period (2006-2016), India's paper demand grew 8.1%, whereas GDP CAGR was 7.3%. Thus, the Company believes that India's high GDP growth rate ensures that base demand growth for paper is high.
- Moreover, paper usage per capita in India lags in comparison to most other major economies - 13 kg p.a. vs 150-250 kg p.a. for more developed countries.
- Combined with rapidly improving literacy rates and increasing office documentation needs, • we expect demand growth in writing and printing paper in India to continue [Literacy rate improved to 75% in 2016 from 63% in 2001].
- The Indian paper industry is highly fragmented with more than 1000 mills, of which about 750 mills are operational and top 3 players account for only 9% of the market.

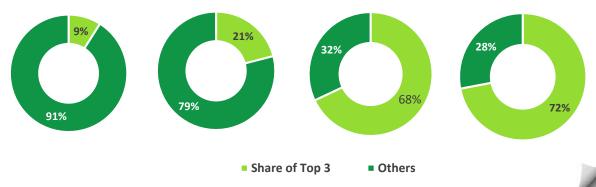




India (total 17m tons)

China (total 109m tons)

USA (total 70m tons) Indonesia (total 7m tons)





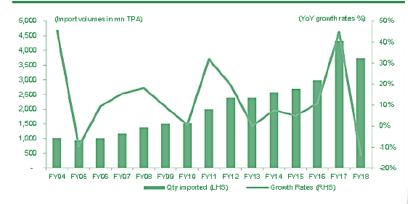
Paper Industry Overview

- India is the fastest growing major paper market in the world.
- An appreciating rupee made imports attractive in FY17.
- Anti-dumping duties were imposed by the US in 2016 and 2017, which led to diversion of supply from US to Indian markets.
- Free Trade Agreements with ASEAN and South Korea led to an increase in exports at 10Yr CAGR of 15% and 8%, respectively.
- Even though this dynamic may change as the rupee depreciates\antidumping duty is effected, open imports have already forced companies to increase cost efficiency\consolidate.





Imports grew at 9.3% CAGR from FY13 to FY18





Challenges of Environmental Compliance



• The pulp and paper industry is among the world's largest generators of air and water pollutants, waste products and gases that cause climate change. Thus, heavy investment is required by companies to be environmentally compliant. Multiple norms have been introduced over the years, which have covered paper manufacturing companies.



- Corporate Responsibility for Environment Protection (CREP) had some key action points utilization of treated effluent wherever possible, reduce wastewater discharge to less than 140 m3/tonne of paper by 2005, etc.
- Charter for Water Recycling & Pollution Prevention in Pulp & Paper Industries (CWRPP), not only highlighted the Best Available Techniques (BAT) based on European Union's BREF document, but also laid down stringent water consumption, effluent generation and effluent characteristics norms for the industry to be achieved in two phases, i.e., short-term goals (by March 2016) and long-term goals (by March 2017). Water consumption norm of 50 m3/tonne of paper produced has already been achieved by the Industry.
- National Charter is in the pipeline. Large mills have already incurred capex to adopt environmental friendly technologies and thus, would not have a huge impact.
- Central Pollution Control Board (CPCB) advises the Central government on matters concerning air and water pollution. It has classified pulp and paper in the Red category, which means environmental clearance for new factories would be strict.
- Recently, 12 environmentally non-compliant paper mills were issued closure notices by CPCB.

Indian Paper Industry is Ripe for Consolidation



High Capital Intensity - Investment in land and machinery, repairs and maintenance of mills, technology, cost of environmental compliance, growing wood plantations and establishing a distribution network all make manufacturing paper a capital intensive task.

Economies of scale - The average capacity of an Indian Paper Mill is about 21,373 TPA, which is less than 1/5th of the average capacity of European mills, and about 1/9th the size of the average US mill.

Imports will pressure inefficient players further.

It is expensive to be environmentally compliant - The pulp and paper industry is among the world's largest producers of water pollutants and waste products. CPCB has classified Pulp and Paper industry into the Red category, which means environmental clearance for new factories would be strict.

Advent of GST - GST has been introduced at 12-18% for most paper categories which implies that the margin cushion available to small companies (likely tax avoiding) may be pressured.

Industry Stress - Multiple inorganic opportunities are available in India, which can help large players with strong balance sheets consolidate.



Income Statement



PARTICULARS (INR Mn)	FY16	FY17*	FY18*	FY19*	9M-FY20*
Operational Revenue	4,336	5,708	6,421	7,384	6,296
Total Expenses	3,801	4,799	5,203	5,743	4,919
EBITDA	535	909	1,218	1,641	1,377
EBITDA Margin	12.34%	15.93%	18.97%	22.22%	21.87%
Other Income	165	211	303	145	140
Depreciation	332	400	451	477	394
Finance Cost	251	245	237	208	158
Extraordinary Items	(16)	-	-	-	-
PBT	101	475	833	1,101	965
Тах	(30)	20	146	223	207
Profit After Tax	131	455	687	878	758
PAT Margin	3.02%	7.98%	10.70%	11.89%	12.04%
Other Comprehensive Income	-	(2)	(8)	2	2
Total Comprehensive Income	131	453	679	880	760
EPS (INR per share)	1.31	4.55	6.86	8.77	7.58

*As per IND-AS

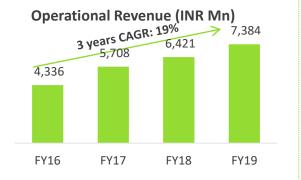
Balance Sheet (IND-AS)

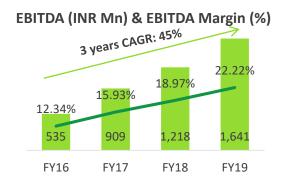


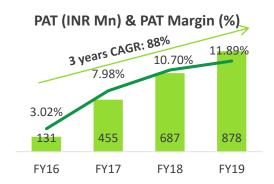
PARTICULARS (INR Mn)	FY18	FY19	H1-FY20	PARTICULARS (INR Mn)	FY18	FY19	H1-FY20
Equity	2,226	3,076	3574	Non-Current Assets	3,540	4,505	5012
Equity Share Capital	100	100	100	a) Property, Plant and Equipment	3,119	3,827	3624
Other Equity	2,126	2,976	3474	b) Capital Work In Progress	295	561	1301
				c) Financial Assets			
Non-Current Liabilities	1,819	1,957	2072	(i) Investments	29	31	31
a) Financial Liabilities				(ii) Loans	35	17	18
(i) Borrowings	910	1,054	1109	(iii) Other financial assets	10	10	10
(ii) Other Financial liabilities	837	823	876	d) Deferred Tax Asset (Net)	48	59	29
b) Other Non-Current Liabilities	3	3	3	e) Other Non-Current Assets	4	-	-
c) Provisions	69	77	84				
				Current Assets	2,278	2,099	2890
				a) Inventories	526	599	586
Current Liabilities	1,773	1,571	2256	 b) Biological Assets other than bearer plants 	295	303	329
a) Financial Liabilities				c) Financial Assets			
(i) Borrowings	676	537	783	(i) Trade Receivables	1,179	1,057	1762
(ii) Trade Payables	447	454	630	(ii) Cash and Cash Equivalents	13	5	10
(iii) Other Financial Liabilities	468	516	662	(iii) Bank balances other than above	64	35	35
b) Current tax liabilities (net)	-	13	58	(iv) Other financial assets	23	26	52
c) Other Current Liabilities	164	44	116	d) Current Tax Assets (Net)	21	-	-
d) Provisions	18	7	7	e) Other Current Assets	157	74	115
GRAND TOTAL - EQUITIES & LIABILITES	5,818	6,604	7902	GRAND TOTAL – ASSETS	5,818	6,604	7902

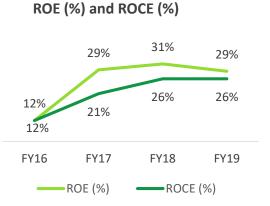
Financial Highlights

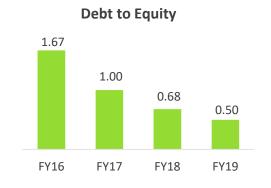


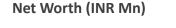














34

Disclaimer



No representation or warranty, express or implied, is made as to, and no reliance should be placed on, the fairness, accuracy, completeness or correctness of the information or opinions contained in this presentation. Such information and opinions are in all events not current after the date of this presentation. Certain statements made in this presentation may not be based on historical information or facts and may be "forward looking statements" based on the currently held beliefs and assumptions of the management Satia Industries Limited ("Company" or "SIL" or "Satia Industries Ltd."), which are expressed in good faith and in their opinion reasonable, including those relating to the Company's general business plans and strategy, its future financial condition and growth prospects and future developments in its industry and its competitive and regulatory environment.

Forward-looking statements involve known and unknown risks, uncertainties and other factors, which may cause the actual results, financial condition, performance or achievements of the Company or industry results to differ materially from the results, financial condition, performance or achievements expressed or implied by such forward-looking statements, including future changes or developments in the Company's business, its competitive environment and political, economic, legal and social conditions. Further, past performance is not necessarily indicative of future results. Given these risks, uncertainties and other factors, viewers of this presentation are cautioned not to place undue reliance on these forward-looking statements. The Company disclaims any obligation to update these forward-looking statements to reflect future events or developments.

This presentation is for general information purposes only, without regard to any specific objectives, financial situations or informational needs of any particular person. This presentation does not constitute an offer or invitation to purchase or subscribe for any securities in any jurisdiction, including the United States. No part of it should form the basis of or be relied upon in connection with any investment decision or any contract or commitment to purchase or subscribe for any securities. None of our securities may be offered or sold in the United States, without registration under the U.S. Securities Act of 1933, as amended, or pursuant to an exemption from registration there from.

This presentation is confidential and may not be copied or disseminated, in whole or in part, and in any manner.

For further information please contact our Investor Relations Representatives: Mr. Inderjeet Monga AGM – Accounts and Finance Tel: +91 9855716521 Email: agm.finance@satiagroup.com

